

Select-Pro® 50W LED Flood

Order Code: FL58601



CCT & Wattage Selectable Switches

Description

Venture Lighting's color temperature selectable and wattage selectable luminaire is capable of changing to 3 different CCT settings and 4 different wattage settings. These field-adjustable fixtures are preset to the highest wattage and 5000K CCT. The flexible selection capability via dip switches allows for a cost-effective method to reduce stocking inventory to 1 SKU instead of 12. This LED luminaire is designed for great performance, long life, and low maintenance.

Construction

The rugged die-cast aluminum housing is powder-coated for superior corrosion resistance. The high-performance LED sources are mounted to ensure proper thermal management of the system. The design allows for a cooler running LED chip which leads to longer lifetime, better efficacy, and color consistency. The fixture lens has a gasket seal to eliminate the threat of contaminants damaging the components. The standard fixture color is bronze, custom colors are available upon request.

Electrical

The power supply has a range of 120-277V, 50/60Hz. The fixture has a sealed dip switch access port on the back exterior to enable quick CCT and wattage setting changes. An integrated photocell is included (it can be disabled if desired).

Mounting

The fixture comes standard with a U-Bracket mounting arm. An adjustable knuckle mount and adjustable slip fitter mount are also available.

Warranty

For warranty information refer to: www.venturelighting.com/resources/warranties

DLC Model # FLUNV-50WCH8DA1-BRPFM50W

Product Performance			
Wattage	5000K CCT	4000K CCT	3000K CCT
	Lumen Output	Lumen Output	Lumen Output
50W	6576	7148	6312
45W	6039	6564	5797
40W	5368	5835	5153
35W	4563	5153	4380
Color Rendering Index (CRI)			<u>≥</u> 80
Rated Life		25,000	
Operating Temperature Range		-40°F to +122°F (-40°C to +50°C)	

Physical Characteristics	
Fixture Color	Bronze
Length	9.4"
Width	6.1"
Height	1.9"
Weight	4.4 lbs

Electrical Characteristics	
Input	120-277V, 50/60 Hz, 0.55A Max
Power Factor	<u>≥</u> 90%
THD	<u><</u> 20%
Dimming	0/1-10V DC continuous to 10%

Regulatory Qualifications

UL Listed

DLC® Premium Qualified - Model# FLUNV-50WCH8DA1-BRPFM50W

IP65 Rated – Suitable for wet locations

Accessories

AC14440 - Adjustable knuckle mount

AC14435 – Adjustable slip fitter mount

Revision: 07, 11-Dec 2023



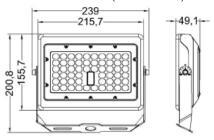




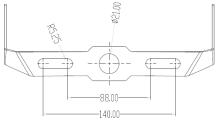
Venture 50W LED Flood

Dimensions (mm)

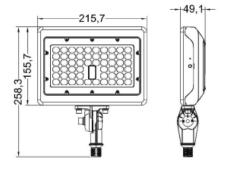
Fixture with U-Bracket (EPA = 0.64ft²)



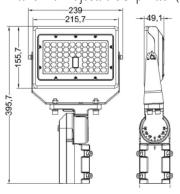
U-Bracket Drill Template



Fixture with Adjustable Knuckle (EPA = 0.69ft²)

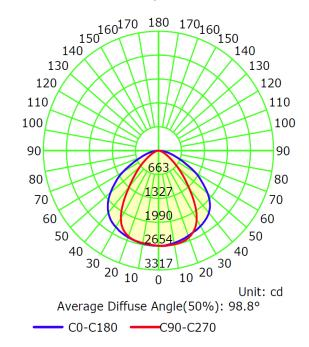


Fixture with Adjustable Slip Fitter (EPA = 0.82ft²)

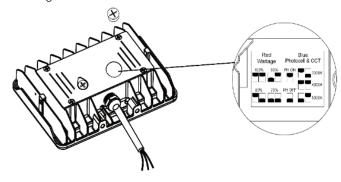


Photometrics

Luminous Intensity Distribution Curve



Wattage and CCT Selectable Switches



(800) 451-2606

6675 Parkland Blvd., Suite 100 Solon, Ohio 44139 USA Email: Venture_Lighting@VentureLighting.com



