SELECT-PRO® AREA LIGHT 150W-300W LED LUMINAIRES



Description

Venture Lighting's color temperature selectable and wattage selectable LED Area Light is capable of changing to 3 different CCT settings (3000K, 4000K, 5000K) and 3 different wattage settings (3 light levels) with a simple switch. These field-adjustable fixtures are preset to the highest wattage and 5000K CCT. The flexible selection capability allows for a cost-effective method to reduce stocking inventory by 88% (1 SKU instead of 9). This is an ideal choice for commercial, industrial, or retail applications.

Catalog Number	
уре	
Oate .	
lotes	

Performance

- CCT Selectable: 3000K/4000K/5000K
- Wattage Selectable
- Type 3 & 5 Distributions Available
- CRI: ≥70
- Temp Range: -40°F to 104°F (-40°C to 40°C)

Electrical

- 120-277V; 50/60 Hz Input
- Power Factor ≥90%
- THD ≤20%
- 0-10V DC Continuous dimming capability

Warranty

• 5-year limited warranty

Construction

The fixture is die-cast aluminum and powder-coated for superior corrosion resistance and heat dissipation. Fixture comes with 3-pin twist lock receptacle and shorting cap standard.

Mounting

The fixture is designed for use with various mounting accessories: square and round pole arms, adjustable slipfitter (fits a 2-3/8" tenon) or U-bracket (yoke). All mounting accessories are ordered separately.

Controls

- The fixture includes an integrated screw-in sensor socket (optional sensor is sold separately).
- The fixture includes an integrated 3-Pin twist lock photocontrol receptacle with shorting cap (optional photocell is sold separately).

Compliance

- cULus Listed
- DLC® Premium Qualified
 IP65 Rated for wet locations



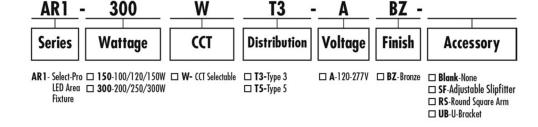




IP65

Ordering & Model Number Information

 ${\it Choose nomenclature that suits application. Example: } {\it AR1-300WT3-ABZ}$



Accessories

Mounting Accessories:		Misc. Accessories:		
Part# Description	Weight (lbs)	Part# Description		
☐ AC17341 100-300W Adjustable slipfitter	3.04	☐ PH12415 3-Pin twist lock photocell (120-277V)		
□ AC17343 100-150W U-bracket	1.39	☐ PH81975 Replacement shorting cap		
□ AC17345 200-300W U-bracket	2.20	☐ PH53207 Screw-in programmable microwave Motion/Dim/Photocell Sensor		
□ AC17347 100-300W Round & square pole arm	4.08	☐ PH52186 Motion/Dim/Photocell sensor handheld programmer		
		☐ SP12714 120-277V Surge protector		
		☐ AC17622 Backlight Shield for 100-150W, Type 3 (T3) distribution only		
		☐ AC17624 Backlight Shield for 200-300W. Type 3 (T3) distribution only		

Revision: 12, 11-Dec 2023

SELECT-PRO AREA LIGHT 150W-300W

Performance Data

Wattage	Distribution Type	BUG	3000K Lumens	4000K Lumens	5000K Lumens	DLC Model#	Lumen Maint. @ 50,000 Hours ^t	Calc. L70@25C Amb.(hrs) ^t
100	Type III	B3-U0-G3	12,443	13,672	13,531	AR1UNV-150WT3-BZW50		
	Type V	B4-U0-G5	12,362	13,395	13,153	AR1UNV-150WT5-BZW50	_	
120	Type III	B3-U0-G3	14,932	16,407	16,237	AR1UNV-150WT3-BZW50	90% 169,	169,000
120	Type V	B4-U0-G5	14,834	16,074	15,784	AR1UNV-150WT5-BZW50		103,000
150	Type III	B3-U0-G3	18,665	20,509	20,296	AR1UNV-150WT3-BZW50		
150	Type V	B4-U0-G5	18,543	20,093	19,729	AR1UNV-150WT5-BZW50		
200	Type III	B4-U0-G4	25,213	27,608	27,437	AR1UNV-300WT3-BZW50		
200	Type V	B5-U0-G2	25,121	27,021	26,527	AR1UNV-300WT5-BZW50		
250	Type III	B4-U0-G4	31,516	34,510	34,296	AR1UNV-300WT3-BZW50	90% 169,000	169 000
250	Type V	B5-U0-G2	31,402	33,777	33,159	AR1UNV-300WT5-BZW50		103,000
300	Type III	B4-U0-G4	37,820	41,413	41,155	AR1UNV-300WT3-BZW50	_	
300	Type V	B5-U0-G2	37,682	40,532	39,791	AR1UNV-300WT5-BZW50		

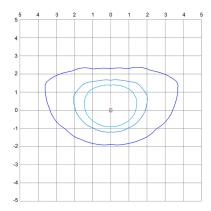
⁺Lumen maintenance data is based on LED testing per IESNA LM-80 and projected per IESNA TM-21

Photometrics

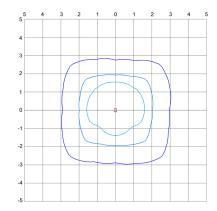
Fixtures Mounted at 30ft Grid is multiples of mounting height

0

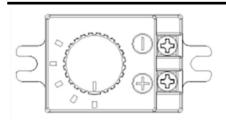
150W T3

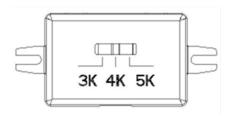


150W T5

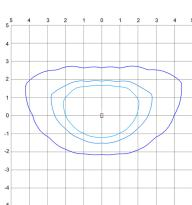


Field Adjustable Switches

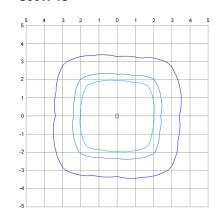




300W T3



300W T5



EPA

	EPA Side (ft²) ª	EPA Bottom w/ AC17341 (ft²) b
AR1-150W	0.32	1.62
AR1-300W	0.5	2.15
AC17341	0.2	
AC17343	0.13	
AC17345	0.14	
AC17347	0.48	

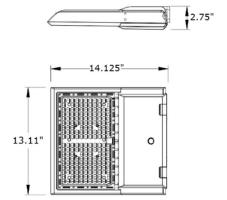
Notes:

- a: Area Lighting Application
- b: Flood Lighting Application

Dimensions

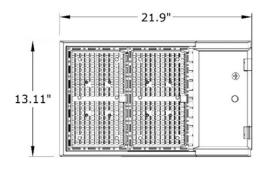
150W

Weight: 14 lb (6.35 kg)



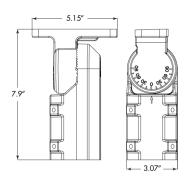
300W

Weight: 16.5 lb (7.5 kg)

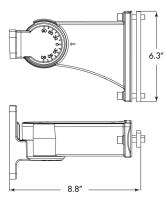


Mounting Arm Options

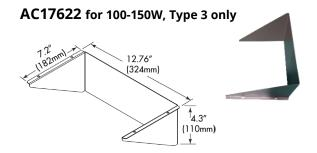
AC17341 for 100-300W



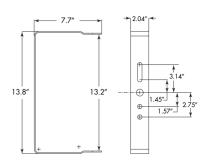
AC17347 for 100-300W



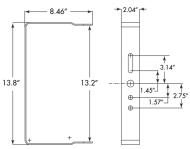
Backlight Shields



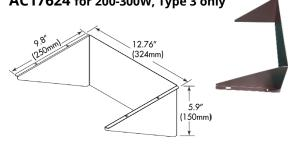
AC17343 for 100-150W



AC17345 for 200-300W



AC17624 for 200-300W, Type 3 only



(800) 451-2606

6675 Parkland Blvd., Suite 100 Solon, Ohio 44139 USA ${\it Email: Venture_Lighting@VentureLighting.com}$

VentureLighting.com

