

Sensor Kit for VSolution Highbays

Order Code: KT12089



Venture Lighting sensor mounting kit not only includes an IP65 microwave sensor, it also includes all the necessary mounting accessories to mount to a VSolution LED highbay fixture. The sensor kit includes the wiring compartment and the mounting bracket and to mount directly to the fixture OR to a mount to a reflector.

Overview

- Automatic dimming when used in combination with 1-10V dimmable LED drivers or ballasts.
- Built-in adjustable daylight sensor.
- Detection area, time delay and daylight threshold can be precisely set via DIP switch.
- Wide detection area, range up to 52.5 ft. in diameter and mounting height 50 ft. Max. suitable for warehouse use.

Since the sensor uses a high frequency of 5.8GHz, motion can be detected through plastic, glass, and thin non-metal materials.

Maximize energy savings by using the sensor in combination with 1-10V dimmable LED drivers, they can achieve 3-step dimming function, which is perfect for use in some areas that requires a light change notice before totally switch off.

Specifications

Operating voltage: 120~277Vac, 50Hz/60Hz Rated load: 400W@120Vac, 800W@220-277Vac

High Frequency system: 5.8GHz±75MHz

Power consumption: ≤0.8W(standby), <1.5W(operation) Detection zone: Max.: 52.5 ft diameter at 45 ft mounting height

Detection sensitivity: 100% / 50%

Hold time: 5s / 30s / 90s / 3min / 20min / 30min Daylight sensor: 50lux / 100lux / 200lux / Disable Stand-by period: 5s / 5min / 10min / 30min / 1h /+ ∞ Stand-by dimming level: 10% / 20% / 30% / 50%

Mounting height: 50 feet Max. Motion detection: 0.5~3m/s

Detection angle: 360°(ceiling installation) Operating temperature: -35°C~70°C

Setting

By selecting the combination on the DIP switch, sensor data can be precisely set for each specific application.

Detection Area

ON		1	
	- 1	ON	100%
	II	_	50%

Detection area can reduced by selecting the combination on the DIP switches to fit precisely each application.

Hold Time

		2	3	4	
	Τ	ON	ON	ON	58
ON	Ш	-	ON	ON	30s
L	Ш	ON	-	ON	90s
	IV	-	-	ON	3min
-	٧	ON	ON	-	20min
	VI	-	-	-	30min

Refers to the time period the lamp remains at 100% illumination after no motion detected.

Stand-by Period

		5	6	7	
ON	Ι	ON	ON	ON	+∞
1	Ш	-	ON	ON	60min
.	Ш	ON	-	ON	30min
ΙП	IV	-	-	ON	10min
	٧	ON	ON	-	5min
	1/1	-	-	-	5s

Refers to the time period the lamp remains at a low light level before it completely switches off in the long absence of people. When set to Disable mode, the low light is maintained until motion is detected.

Stand-by Dimming Level

		8	9	
ON	Τ	ON	ON	50%
I₽	Ш	-	ON	30%
	Ш	ON	-	20%
-	IV	_	_	10%

The low light level you would like to have after the hold time in the long absence of people.

Daylight Sensor

			10	11	12	
	ON	Ι	ON	ON	ON	Disable
		Ш	-	ON	-	200lux
		Ш	ON	-	-	100lux
		IV	-	-	-	50lux

The sensor can be set to only allow the lamp to illuminate below a defined ambient brightness threshold. When set to Disable mode, the daylight sensor will switch on the lamp when motion is detected regardless of ambient light level. Note that daylight sensor is active only when lamp totally switches off.

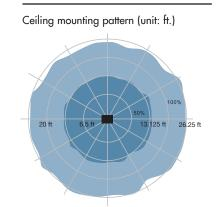


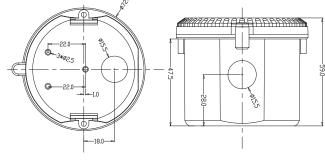
Venture Sensor Kit for VSolution Highbays

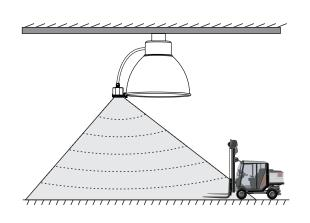
Dimensions

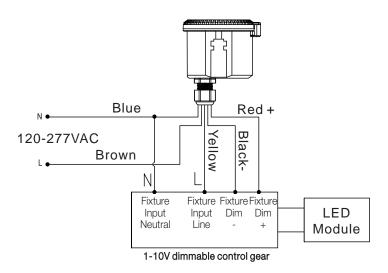
Antenna module Daylight sensor DIP Switch for Sensor Programming

Detection Pattern









(800) 451-2606

6675 Parkland Blvd., Suite 100 Solon, Ohio 44139 USA E-mail: Venture_Lighting@VentureLighting.com

VentureLighting.com

