



Description

Venture Lighting's color temperature selectable and wattage selectable Canopy is capable of changing to 3 different CCT settings and 3 different wattage settings. These field-adjustable fixtures are preset to the highest wattage and 5000K CCT. Dip switches are used to change the wattage, color temperature and enable/disable the integrated photocell. The flexible selection capability allows for a cost-effective method to reduce stocking inventory by 88% (1 SKU instead of 9). This LED luminaire has a lightweight design featuring long life and low maintenance and allows for easy replacement of existing canopy lighting fixtures. The robust design paired with universal mounting makes them ideal for locations, such as retail canopies where heavy pedestrian traffic makes maintenance difficult.

Construction

The housing unit is constructed from heavy-duty aluminum. Fixtures are finished with a durable white polyester powder coating. To ensure weathertight protection, each optical assembly is sealed with a silicone gasket. Luminaires are rated for an ambient operating temperature range of -40°C to +40°C. The fixture includes an integrated photocell (which can be enabled or disabled).

Electrical

The Class II power supply has a range of 120-277V, 50/60 Hz. 0-10V DC continuous dimming capability is standard (dim-to-off).

Mounting

The fixture is designed for universal surface and pendant mounting.

Warranty

For warranty information refer to: www.venturelighting.com/resources/warranties

*Lumen maintenance data is based on LED testing per IESNA LM-80 and projected per IESNA TM-21. **Photocell must be enabled when EM is used.



DLC Model # CPS75SP2-WHP1W50

Product Perforr	mance		
Wattage	3000K CCT Lumen Output	4000K CCT Lumen Output	5000K CCT Lumen Output
75W	9250	10000	9950
60W	7400	8000	7950
40W	4950	5350	5300
Color Rendering Ind	ex (CRI)		<u>></u>
Lumen Maintenance	e @50,000 Hrs*		94
Calculated L70 @25°	°C Ambient (Hrs)*		293,0
Replaces HID Wattag	ge		Up to 250
Operating Temperat	ure Range	-40°F to +10)4°F (-40°C to +40°
EM Temperature De	rating	41°F	to 95°F (5°C to 35°
Photocell		Integ	rated (On/Off Switc
Distribution			11
Physical Charac	teristics		
Fixture Color			Whi
Length		10″ (254mn	
Width		10" (254mn	
Height		4.17" (106mn	
Weight			6.12 lbs (2.78 k
Electrical Chara	cteristics		
Input 120-277V, 50			120-277V, 50/60
Power Factor		<u>></u> 90	
THD		<u><</u> 20	
Dimming			0-10V [
Regulatory Qua	lifications		
cULus Listed			
DLC® Premium Qua	alified		
IP65 Rated – Suitabl			
Accessories			
	mable Microwave Motion		

SP12714 - 120-277V Surge Protector

LN19346 – 160 Degree Lens for 75W Canopy

AC31925 – Tamper-resistant screws

Add "-EM" to order code for factory-installed battery backup**

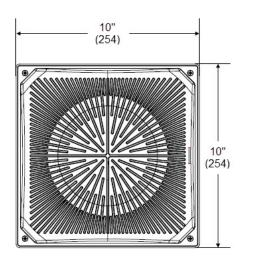
Add "-S7" to order code for factory-installed M/D/P Sensor (Part# PH12568)

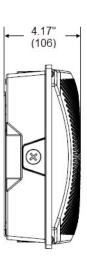
Add "-TRS" to order code for factory-installed tamper-resistant screws (AC31925)

Revision:10, 11-Dec 2023

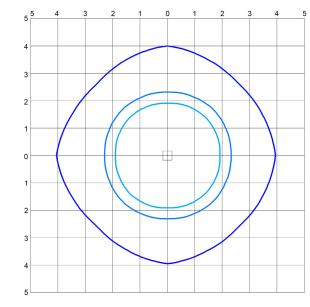
Venture CCT & Wattage Selectable Canopy

Dimensions





Photometrics – 110 Degree Lens



10ft Mounting Height Divisions are multiples of mounting height

(800) 451-2606

6675 Parkland Blvd., Suite 100 Glenwillow, Ohio 44139 USA Email: Venture_Lighting@VentureLighting.com

VentureLighting.com